Population Health Trust Advisory Committee Meeting

Skagit County Board of Health April 9th, 2015



Agenda

- Welcome, Agenda, Notes
- Steering, Vision, Mission and Operating Charter
- Update on Name the Effort
- Quality of Life Survey Process
- Community Health Indicators
- Budgets and Member Funding
- Quality of Life Sub-Committee
- Business Sub-Committee
- Forces of Change Presentations
- Process Survey, Trust Feedback and Ongoing Communication



Notes from 3-5-15 Revisions to the Notes?



Steering Committee Members

Lisa Janicki

Bill Henkel

Carol Hawk

Connie Davis

Debra Lancaster

Jennifer Johnson

Kari Ranten

Liz McNett Crowl

Beverly Keyes

Mark Raaka

David Jefferson



Steering Committee Report

- Present an updated assessment plan (Survey and Indicators)
- Propose starting a Quality of Life (QOF) Survey Team
- More detailed Budget
- Report on availability/timeline from Snohomish County to help with Indicator Data
- Report on the Charter
- Beverly with look into College volunteers to help with survey
- Consider starting the Forces of Change with the Trust committee



Vision

Growing Healthy Communities

Mission

Working together to improve health for ALL

Charter

See work of Carol Hawk, John Miller, Duncan
West and Mark Raaka
Decision Making Process?



The Short Version of Operating Norms

- Start and end on time
- Listen to learn
- Use language understandable to all
- Avoid side conversations
- Participate
- Show respect
- Decisions based on consensus
- Disagreements are welcome as a means to move us forward
- Be courteous to others in your use of electronic devices



Name the Effort (22 votes)

Skagit Health Matters (6 votes, 27%)

Skagit Community Health Collaborative (5 votes, 23%)

Suggestion: Skagit Thrives



Community Health Needs Assessment Review

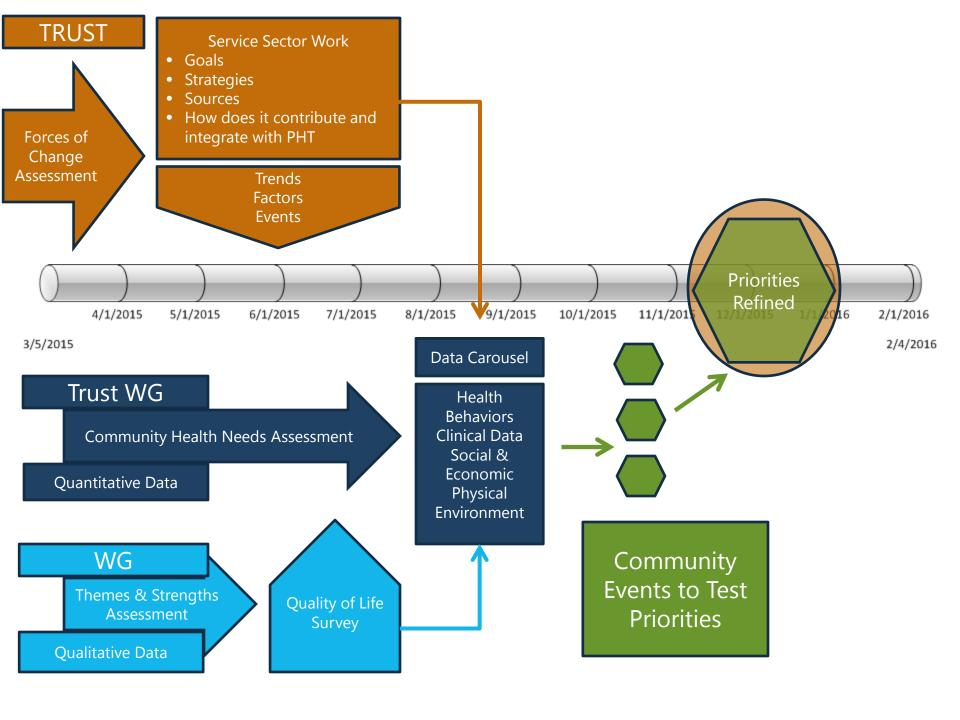
- Raquel Luz Bournhonesque-RWJ
- Benton-Franklin-Rebecca Sutherland
- Kitsap-Siri Kushner
- Spokane Stacy Wenzel & Team
- Snohomish-Carrie McLachlan & EPI Team
- Island-Laura Luginbill
- Whatcom-Nicole Willis
- 4 County Collaboration on Data Set (Skagit Whatcom, Island, & Snohomish)



3 Assessments

- Quality of Life (Community)
 - Themes and Strengths
 - Assets in the community
 - Provides qualitative data
- Community Health Status Assessment (Trust)
 - Review of health indicators
 - Provides quantitative information
- Forces of Change (FoC) Assessment (Trust)
 - Identifies forces that may affect a community and opportunities.





Quality of Life Survey

Silver

Gold

Convenience Sample

Random Sample
N=383,
95% confidence level,
5% confidence interval

- Kitsap
 - Second round and well refined
 - Shared tools with us



Community Health Status Assessment Data Indicators

Silver

Gold

RWJ and HCA Resources

4 County Data Set

Arranged according

to the CDC

Community Health

Assessment for

Population Health

<u>Improvement</u>



Table 1: Community Health Assessment for Population Health Improvement: Most Frequently Recommended Health Metrics*

Health Outcome Metrics		Health Determinant and Correlate Metrics							
Mortality	Morbidity	Health Care (Access & Quality)	Health Behaviors	Demographics & Social Environment	Physical Environment				
Mortality - Leading Causes of Death (9)	Obesity (6)	Health Insurance Coverage (6)	Tobacco Use/ Smoking (8)	Age (9)	Air Quality (4)				
Infant Mortality (6)	Low Birth- weight (3)	Provider Rates (PCPs, Dentists) (5)	Physical Activity (5)	Sex (6)	Water Quality (3)				
Injury-related Mortality (3)	Hospital Utilization (4)	Asthma-Related Hospitalization (4)	Nutrition (4)	Race/Ethnicity (9)	Housing (5)				
Motor Vehicle Mortality (3)	Cancer Rates (4)		Unsafe Sex (3)	Income (9)					
Suicide (4)	Motor Vehicle Injury (4)		Alcohol Use (4)	Poverty Level (6)					
Homicide (4)	Overall Health Status (4)		Seatbelt Use (3)	Educational Attainment (6)					
	STDs (chlamydia, gonorrhea, syphilis) (4)		Immunizations and Screenings (5)	Employment Status (6)					
	AIDS (3)			Foreign Born (3)					
	Tuberculosis (4)			Homelessness (3)					

Numbers in parenthesis indicate the number of 10 Guidance Documents that recommended that specific outcome or determinant/correlate.



Indicator	SC	WA	US	SC Trend	Goal	Size of Pop Affected (A)= Actual (P) = Potential	Seriousness	
Injury								
Fall hospitalization (cases per 100,00 people)	292.0	309.7	263.4	+		(Hosp) A: 1,901 P: 713,335 (All Ages) At Risk: Older adults	Falls are the leading cause of injury mortality among older adults	
Fall mortality (cases per 100,00 people)	9.8	11.2	7.9	†	HP2020 7.0/100,000 pop all ages	(Mort) A: 67 P: 713,335 (All Ages) At Risk: Older adults	80% of deaths due to falls occurred in people 65 and older	
Unintentional poisoning mortality	12.6	10.8	9.9	1	HP 2020 13.1/100,000 pop	A: 93 P:713,335 (All Ages) At Risk: All Ages	Unintentional poisoning is the leading cause of injury mortality in Snohomish County	
Households w/children that contain a loaded & unlocked firearm	3% (of HH)	2.5% (of HH)	_		SC 0%	A: ~4,300 (children) P: 174,167 (0-17) At Risk: All Ages	Between 2001 and 2010, 14 children in Snohomish County were killed by firearms	
Youth physical abuse	17.6%	17.2%			NA	ID: 17/1167 (O-17)	Physical abuse in childhood is a risk factor for mental & physical problems	



Assessment Products

Kitsap Survey Report

<u>Kitsap Health Status (Indicators) Report</u>

Snohomish County Community Report Card



Survey and Indicators Budget

Survey			SILVER		GOLD
KSRV Underwriting @\$50 a week for ten spot	300		300		
Newspaper Add (Steve) (16,300 copies)		711		711	
Online Incentives @\$3x300			900		900
In-Person Incentives @\$3x100			300		300
Printing and Copying			1500		1500
Design costs/flyers/posters			500		500
Planning & Meeting Expenses			250		250
Random Mailing			0		2500
	Sub Total \$		4,461	\$	6,961
Data Indicators					
Data Elements from Spokane 200 hrs.			0		16000
Data Carousels @ \$500 each			1000		1000
Report Writing			2500		2500
EPI Consulting Services, Data Analysis			3000	3000	
Volunteers Incentives					
In Kind (staff and materials)					
	Sub Total	\$ 6,500 \$ 22,500			
	Total \$		10,961	\$ 29	9,461



2015-16 TIMELINE: Skagit County Community Health Needs Assessment

Can we agree on how to proceed?



Business Sub Committee

- Focus is meaningful bi-directional relationships
- Craft message and develop information material
- Formulate questions to engage business
- Test process with small group
- Develop plan for engagement
- Identify short and long term outcomes
- Identify key business data for review









15 Minutes



Charlie Presentation



Corinne Story Presenation



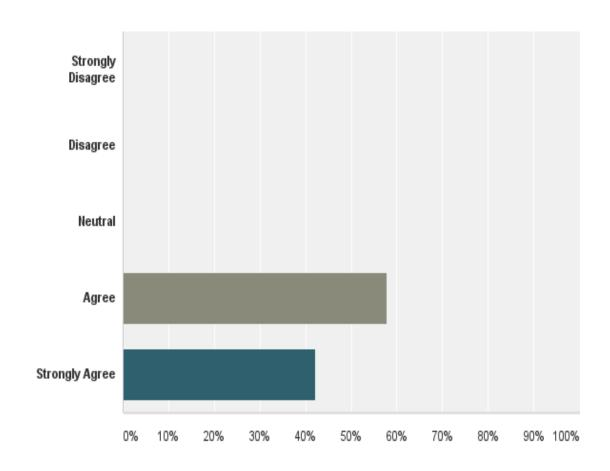
Population Health Trust Advisory Committee Process Evaluation (2)

Wednesday, April 08, 2015

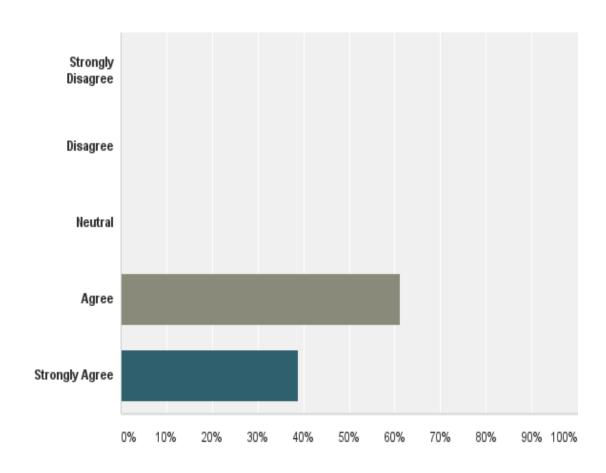
Total Responses 20



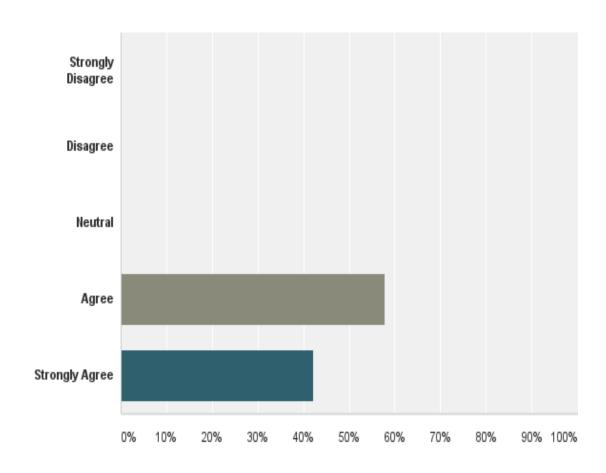
Q1: We set a tone of openness among participants.



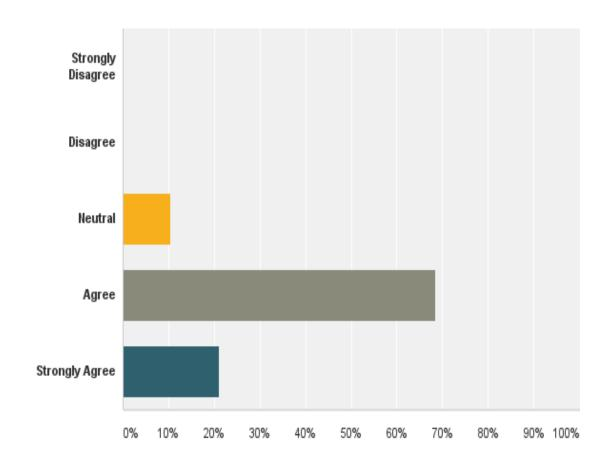
Q2: We structured a planning process that used your time well.



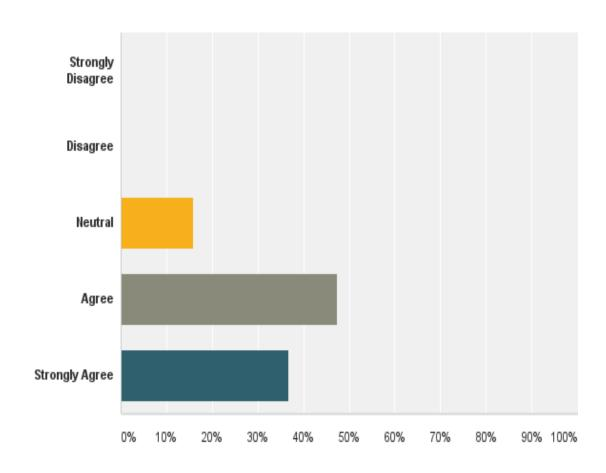
Q3: The meeting process engaged you and others as active partners.



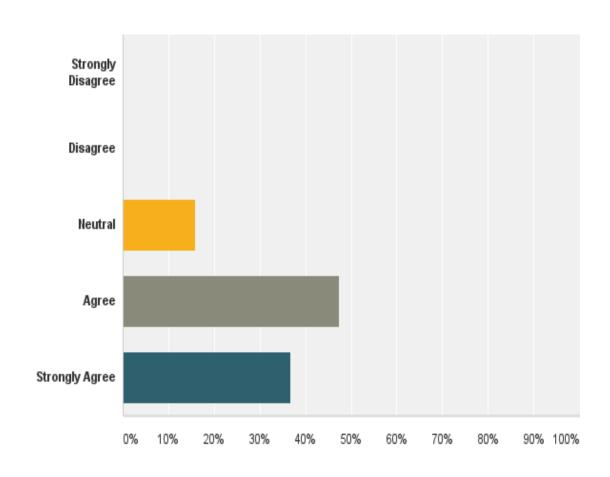
Q4: We were clear about activities, participant responsibility and expected results of the meeting.



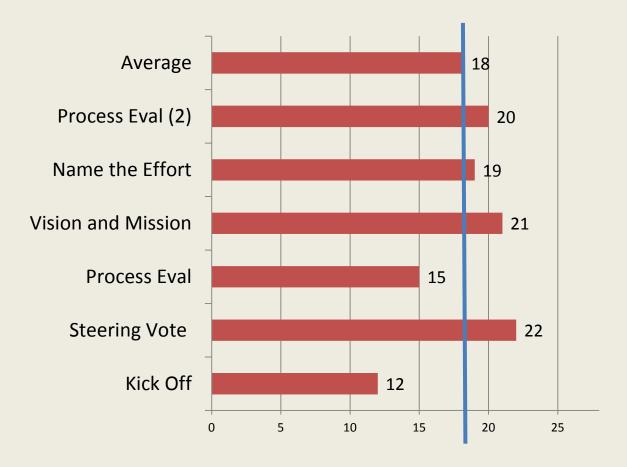
Q5: The process increased your commitment to the Trust.



Q6: The meeting increased your confidence that we can create a healthier Skagit County.



Summary of Survey Participation





- Thoughts about process improvements
- Information at and between mtgs
- Communication amount and frequency

- Help with reviewing web site information
- Review & Next Steps



Closing

- Next meeting May 7th
- Northwest Career and Tech Academy
- Meeting: 9:00 to 11:00 ?

